

# QUANTIFYING THE SOCIAL AND TRANSPORTATION IMPACTS OF LAND USE CHANGE

Peter Rose BE(Hons) GIPENZ Graduate Transportation Engineer Abley Transportation Consultants

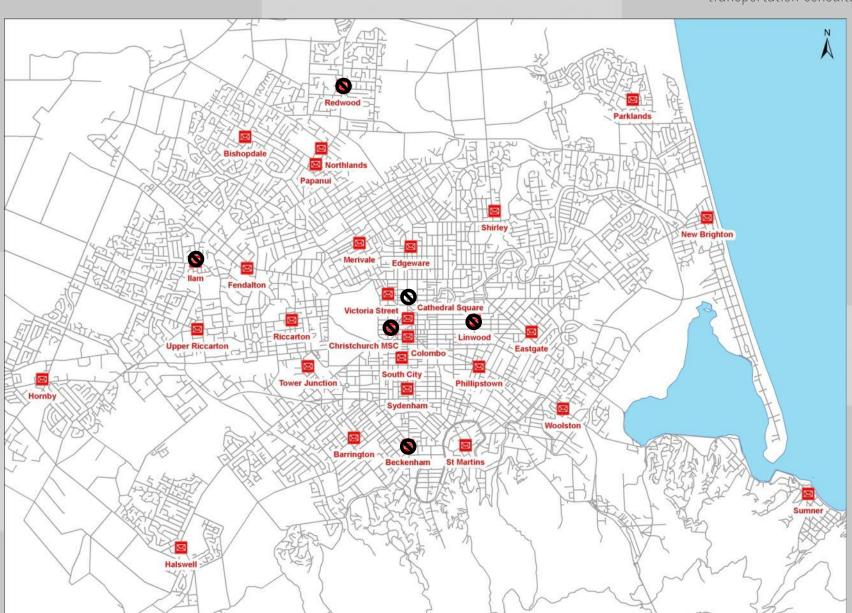
### INTRODUCTION



- 1. Background
- 2. Removal of a Post Shop
  - > Redwood
  - Linwood
- 3. Conclusions

## BACKGROUND

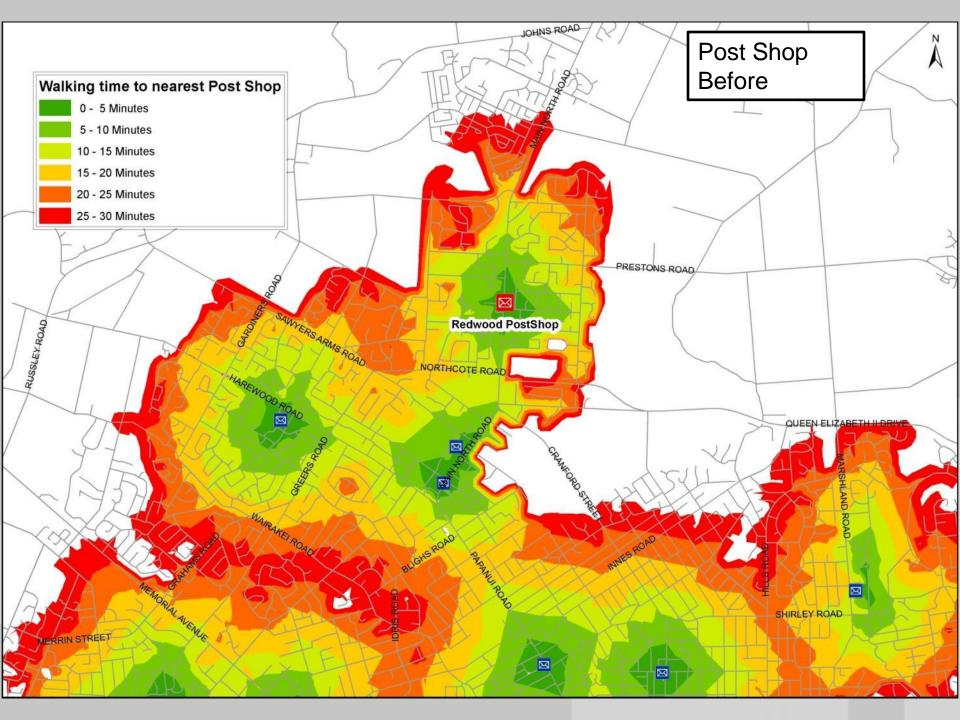


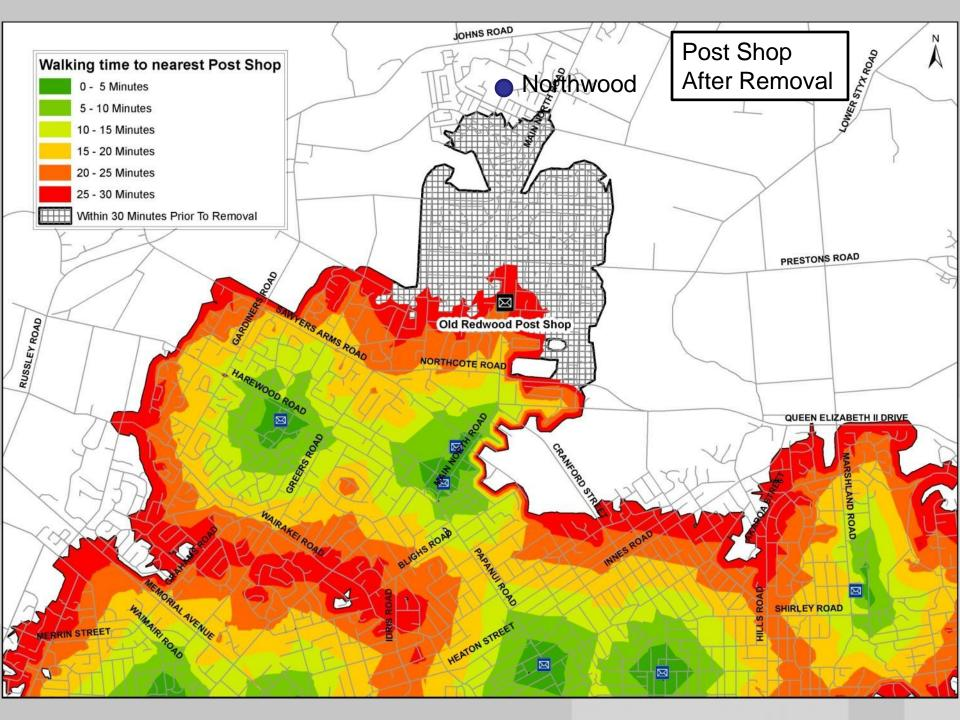


### Is this justified?

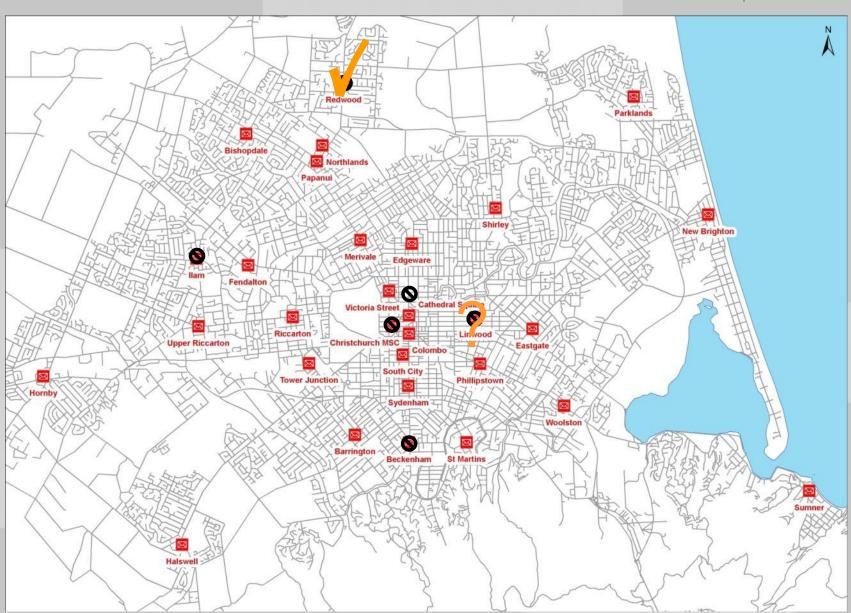


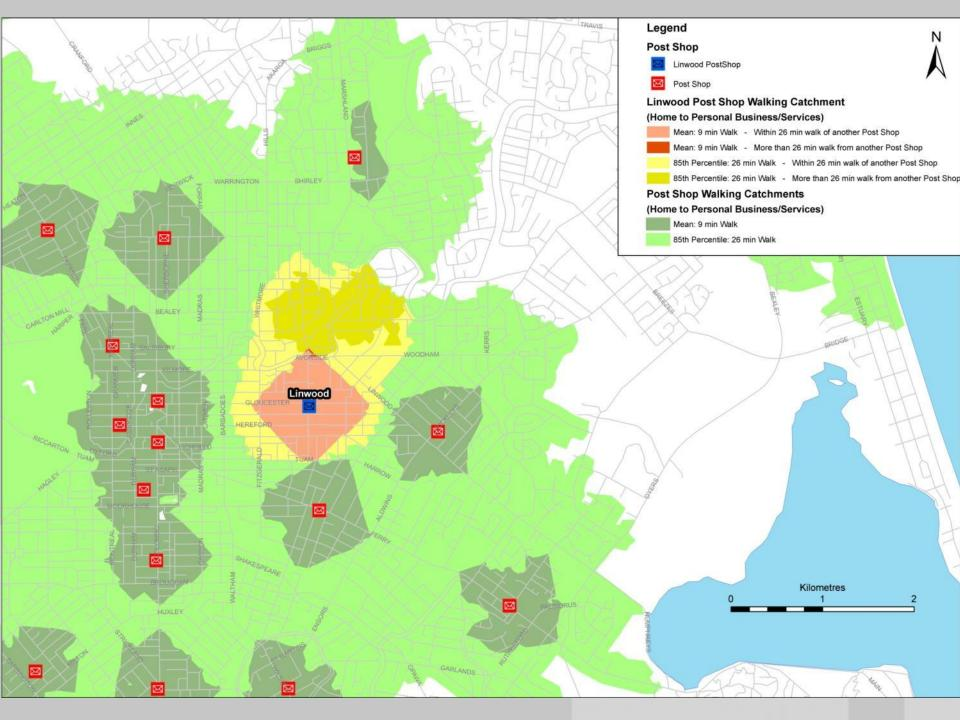












### THE AFFECTED COMMUNITY



- 11,000 people will be disadvantaged
  - > 1,100 elderly,
  - > 950 on a sickness or invalids benefit.

- 4,890 households will be disadvantaged
  - > 900 (18%) do not have access to a car;
  - > 47% have access to the internet;

### THE AFFECTED COMMUNITY

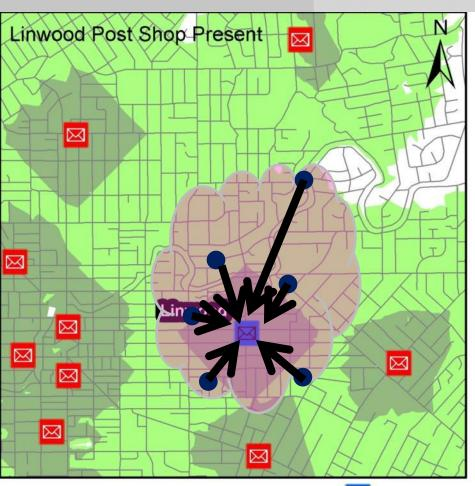


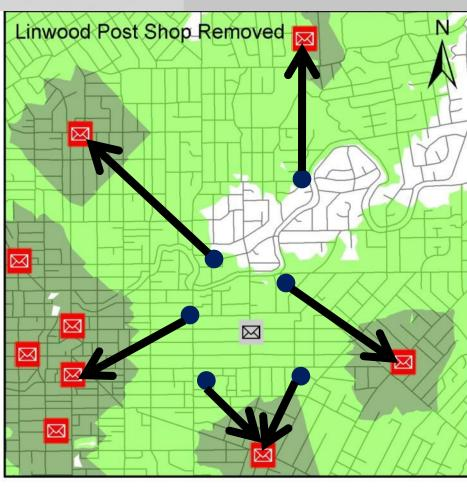
- 2,650 people now have to walk more than 26 minutes to their nearest post shop;
  - ≥340 are elderly (Aged 65+),
  - >200 are on a sickness or invalids benefit.

- 1,170 households now have to walk more than 26 minutes to their nearest post shop;
  - >200 don't have access to a car,
  - >500 do not have access to the internet.

### TRIP LENGTH MODELLING







Post Shop Walking Catchments

 $\bowtie$ 

Linwood PostShop

Mean (9min)

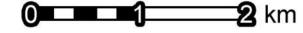
 $\bowtie$ 

Post Shop

85th Percentile (26 min)

M

Old Linwood Post Shop



## TRANSPORTATION EFFECT Shley de la consultants

- 72% who currently walk are expected to switch to another mode of transportation;
  - > For those that continue to walk
    - An additional 640 hours per annum will be spent walking.
  - > For those that probably change to a motorised form
    - An extra 12,000 vehicle trips per annum,
    - Generates an additional 3 tonnes of CO<sub>2</sub> per annum

### CONCLUSIONS



### Was this justified?



### CONCLUSIONS



#### Redwood

➤ Even with the planned relocation to Northwood 1800 fewer people within 15 minutes walk to their nearest post shop

### Linwood

- > 72% who currently walk expected to switch mode of transportation;
- > 12,000 extra vehicle trips per annum,
- ➤ An additional 3 tonnes of CO<sub>2</sub> per annum



# QUANTIFYING THE SOCIAL AND TRANSPORTATION IMPACTS OF LAND USE CHANGE

Peter Rose BE(Hons) GIPENZ Graduate Transportation Engineer Abley Transportation Consultants